System Lumens: 4' Warm White 2412 lumens, 4' Cool White 2894 lumens (est.) 1' Warm White 670 lumens (est.) 1' Cool White 804 lumens. Also available in high-power RGB.

LED Life: 50,000 hours at 70 percent lumen maintenance (when light output decreases to 70 percent of initial lumens).

Color Rendering Index (CRI): 83 CRI for Warm White, 80 CRI for Cool White (Warm White tested by Independent Testing Laboratory, ITL, Boulder, Colorado).

All testing has been completed in accordance with IES LM-79 testing.

Fixture is covered by a 3-year warranty.

Pure Lighting stocks backup LED modules. LEDs are field replaceable.

Housing: Non IC, 0.080" (2.0mm) thick die formed aluminum.

Mounting: Hardware for all three types of installation conditions: new residential, new commercial and remodel.

Custom length bracket also available drop ceiling installation.

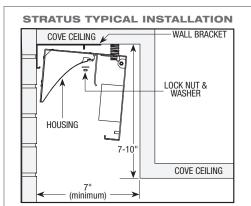
Electrical: 120-277 VAC 50/60Hz, total system watts: SH4 = 57W, SH1 = 13W, internal LED power

Accessories: Stratus End Caps (SG - CAP); Custom Length Drop Ceiling Bracket (S-SCB_)

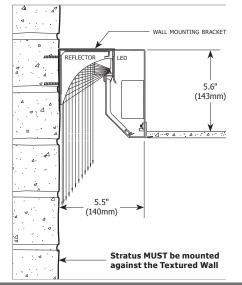
Dimmer Type: Lightolier® Sunrise #ZP600FAM120W, 0-10V fluorescent dimmer

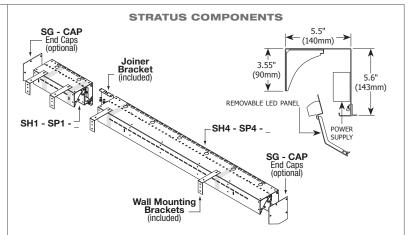
(As tested in house at Pure Lighting. Not to be considered an endorsement by Lightolier®.)





STRATUS SHALLOW PLENUM **FLUSH MOUNT INSTALLATION**









2009 Next Generation Luminaires



CW - Cool White (4200K)

STRATUS LED WALL GRAZER ORDERING CODE

120V - 277V Standard Power Supply (Indoor)

Choose length and LED color temperature

Stratus Housing Stratus LED Panel Color Temperature SH4 ww SP4

WW - **W**arm **W**hite (2800K) 1 - 1' (0.3m) 1 - 1' (0.3m) CW - Cool White (4200K) 4 - 4' (1.2m) 4 - 4' (1.2m) RGB - Red, Green, Blue

120V - 277V Standard Power Supply (Outdoor and Wet Location)

Choose length and LED color temperature

Stratus Housing Stratus LED Panel Color Temperature WW SH4 SP40D **ww** - **w**arm **w**hite (2800K) 1 - 1' (0.3m) 10D - 1' Outdoor IP46

1WT - 1' Wet Location

(2.2)	RGB - Red, Green, Blue						d, G reen, B lue		
	COMPANY			FIXTURE	TYPE			DATE	
	PROJECT			APPROV	ED BY				

4 - 4' (1.2m)

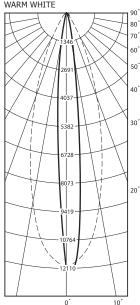
Product specification subject to change without notification. REV. 10.01.12



A Division of PureEdge Lighting 1718 W. Fullerton Chicago, IL 60614 • Ph: 773.770.1196 • Fax: 773.883.6128 • www.purelighting.com

CANDLEPOWER DISTRIBUTION

(1) SH4-SP4-WW WARM WHITE

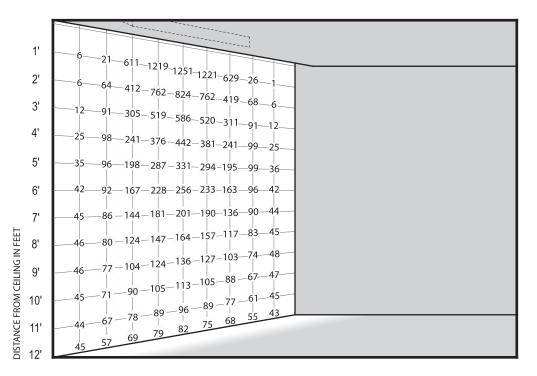


ZONAL LUMEN SUMMARY

Zone	Lumens	%Fixture
0-30	1780	73.8
0-40	2016	83.6
0-60	2325	96.4
0-90	2412	100.0
90-180	0	0.0
0-180	2412	100.0

POINT BY POINT FOOTCANDLES (HORIZONTAL PLANE)

(1) SH4-SP4-WW Photometry provided by Independent Testing Lab (ITL, Boulder)



COMPANY	FIXTURE TYPE	DATE	
PROJECT	APPROVED BY		

